
AERFOAM

Insulated ductwork system for air distribution







Advantages

Short-term and long-term Aerfoam advantages

Energy efficiency

- Well-insulated
- Low pressure
- Non-porous
- Airtight

System completeness

- Available in 125, 150, 160, 180 mm and 200 mm
- 45° and 90° bends for 125, 150, 160, 180 and 200 mm



Aesthetics

- Doesn't rust
- Compact connections
- No unattractive post installation materials needed


Convenient installation and planning

- Mechanical connections
- Extremely light material
- Easy and safe to cut
- Pliable
- Impact resistant
- Easy to dismantle for maintenance
- BIM-ready



Smart & Easy to install

A complete, airtight ductwork system



Diameter [mm]	125	150	160	180	200
Insulated duct – 2m	~	~	~	~	~
15° bend	-	~	~	~	-
30° bend	-	~	~	~	-
45° bend	~	~	~	~	~
90° bend	~	~	~	~	~
T-Piece	~	-	~	-	-
Y-Piece	-	~	-	~	-
Duct connector	~	~	~	~	~
Wall bracket	~	~	~	~	~

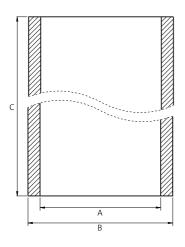
Insulating ducts in air distribution systems used for ventilation, heating or cooling is often required to minimise heat loss or prevent condensation on or in the duct. Ubbink has developed a complete range of insulated ductwork, which are extremely easy to install and maintain. They are available in a large range of diameters and bends. Several accessories including terminals and airtight external duct seals complete the program.

There is a risk of condensation in or on ductwork if the air in the duct is colder than the ambient air (or vice versa). Therefore, it is very important to use insulated ductwork if such conditions could occur.

Technical Details

Specifications	
Function	Transport of air for ventilation and/or heating and/or cooling
Material duct	EPE
Material connectors and wall brackets	PP
Material wall bracket 200	Aluminium
Ductwork length	2.00m
Density	30 kg/m³
Heat transfer coefficient	0.041 W/m. K (EN 12667)
Thermal resistance	R = 0.39 m ² K/W
Temperature range	Min30°C Max. +60°C
Wall thickness	16 mm
Reaction to fire duct	Class B - s2, d0 (EN 13501-1:2018)
Reaction to fire connectors and wall brackets	Class E (EN 13501)
Airtightness	D (EN 12237) = ATC 2 (EN 16798)
Colour	Grey

Dimensions	125	150	160	180	200
A [mm]	125	150	160	180	200
B [mm]	157	182	192	212	232
C [mm]	2.000	2.000	2.000	2.000	2.000
m [kg]	0,48	0,56	0,53	0,67	0,80



Performance

Diameter [mm]	125	150	160	180	200	Diameter [mm]	125	150	160	180	200
Qv (Volume) [m³/h]	Δp (Pressure loss) [Pa]			Qv (Volume) [m³/h]	v (Velocity) [m/s]						
100	1,0	1,0	1,0	1,0	0,1	100	2,3	1,6	1,4	1,1	0,9
200	2,7	1,1	1,0	1,0	0,2	200	4,5	3,1	2,8	2,2	1,8
300	6,1	2,5	1,8	1,0	0,5	300	6,8	4,7	4,1	3,3	2,7
400	10,8	4,5	3,1	1,6	0,9	400	9,1	6,3	5,5	4,4	3,5
500	16,9	7,0	4,9	2,5	1,3	500	11,3	7,9	6,9	5,5	4,4
600	24,3	10,1	7,0	3,6	1,9	600	13,6	9,4	8,3	6,5	5,3











Ubbink International

@ info@ubbink.com ⋅ ⊕ www.ubbink.com